

# School Quality Survey for Parents: Seminole Elementary School

**Results and Analysis** 

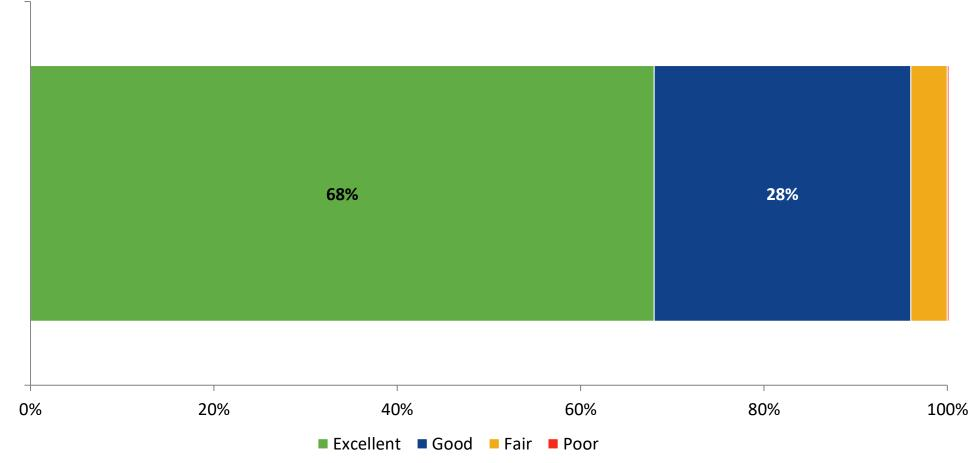
2023-2024 School Year





### **Overall Quality**

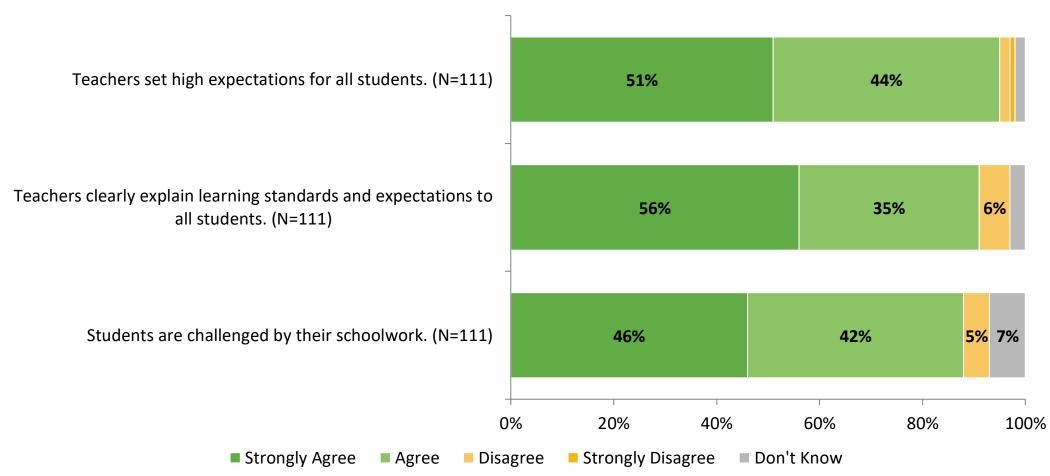
How would you rate the overall quality of the education at your child's school? (N=111)



K12 Insight 🔵

# **Academic Support**

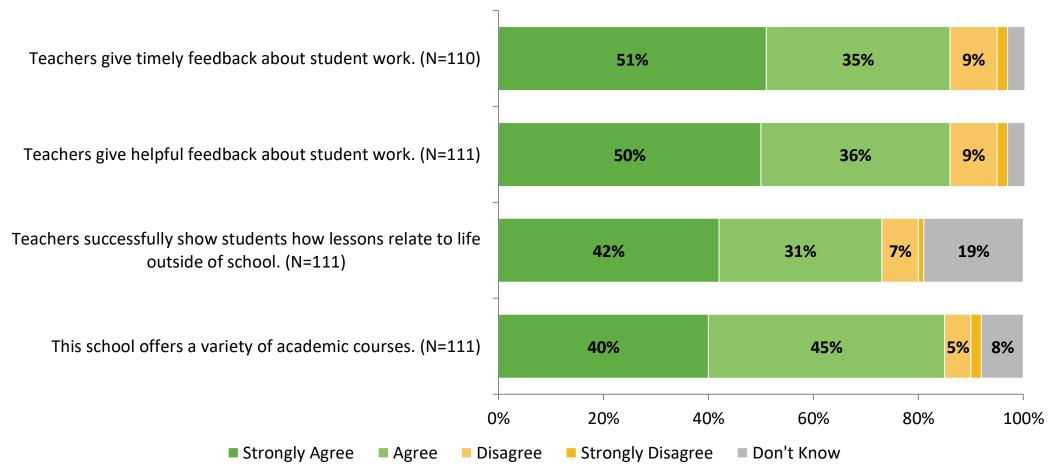
How strongly do you agree or disagree with the following statements?



K12 Insight 🔾

# **Academic Support (Continued)**

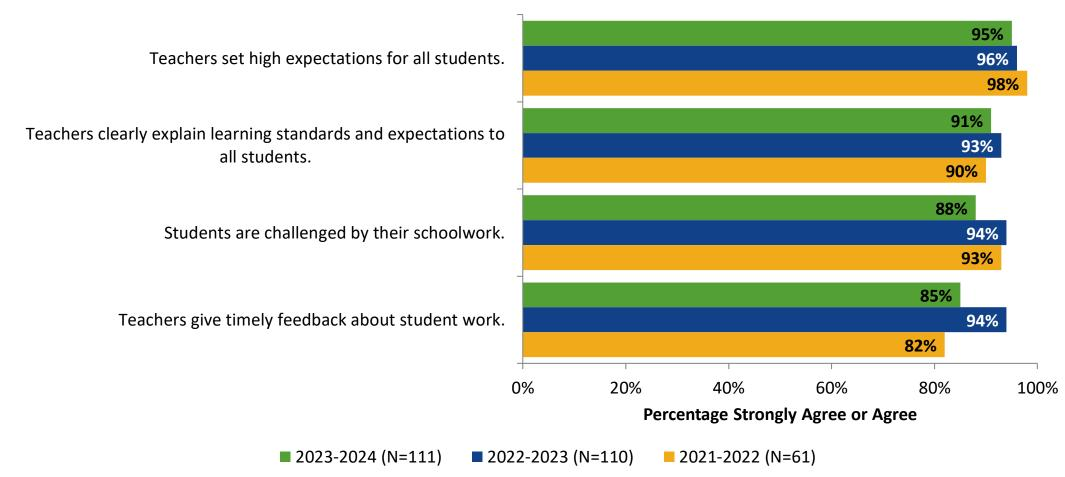
How strongly do you agree or disagree with the following statements?



K12 Insight 🔵

# **Academic Support: Comparison Over Time**

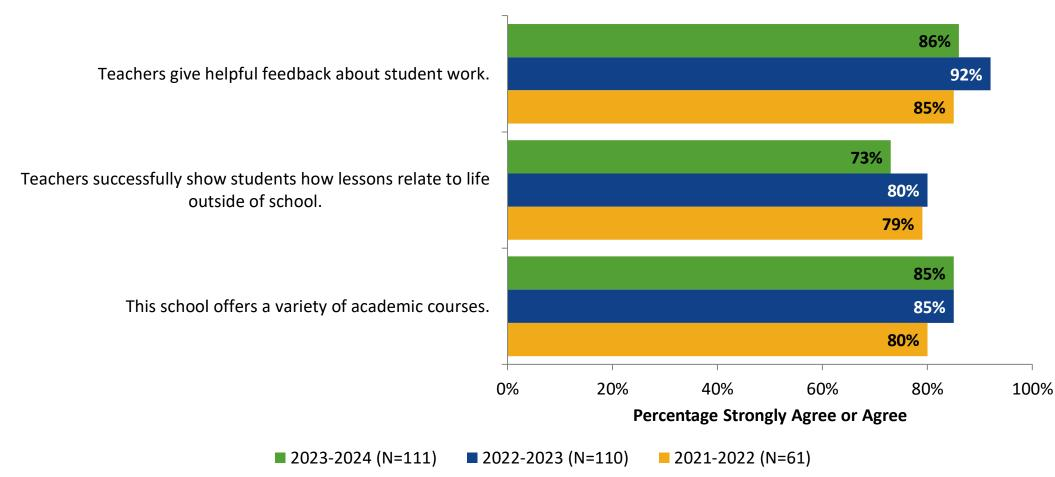
How strongly do you agree or disagree with the following statements?



Answer options: Strongly Agree, Agree, Disagree, Strongly Disagree, Don't Know

# Academic Support: Comparison Over Time (Continued)

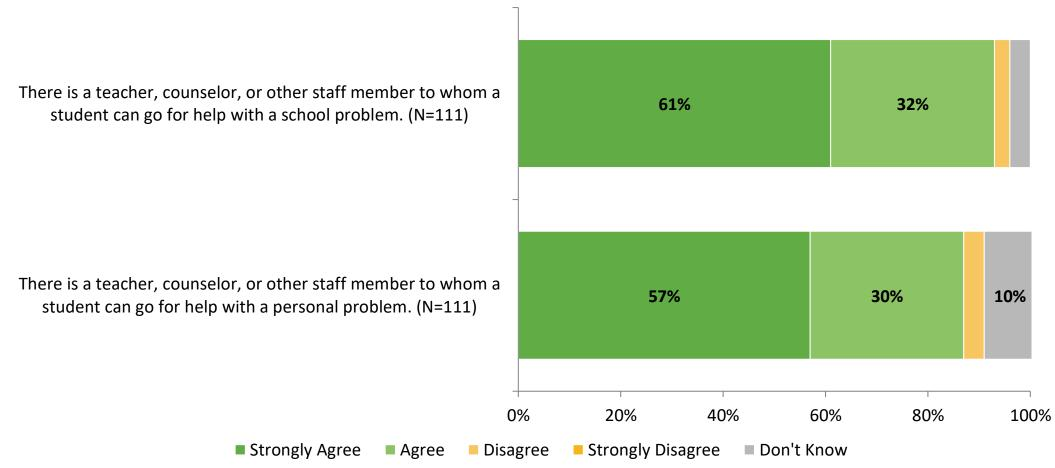
How strongly do you agree or disagree with the following statements?



Answer options: Strongly Agree, Agree, Disagree, Strongly Disagree, Don't Know

#### **Student Support**

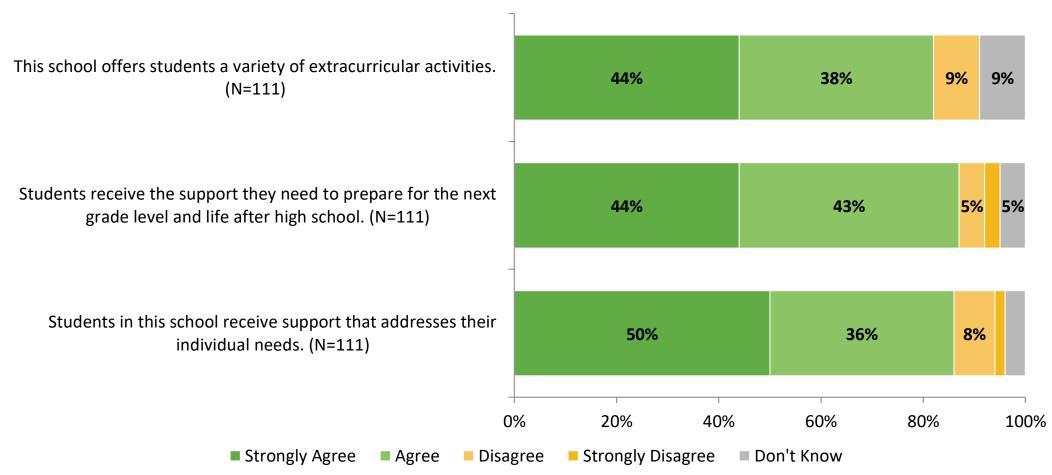
How strongly do you agree or disagree with the following statements?



K12 Insight 🔾

# **Student Support (Continued)**

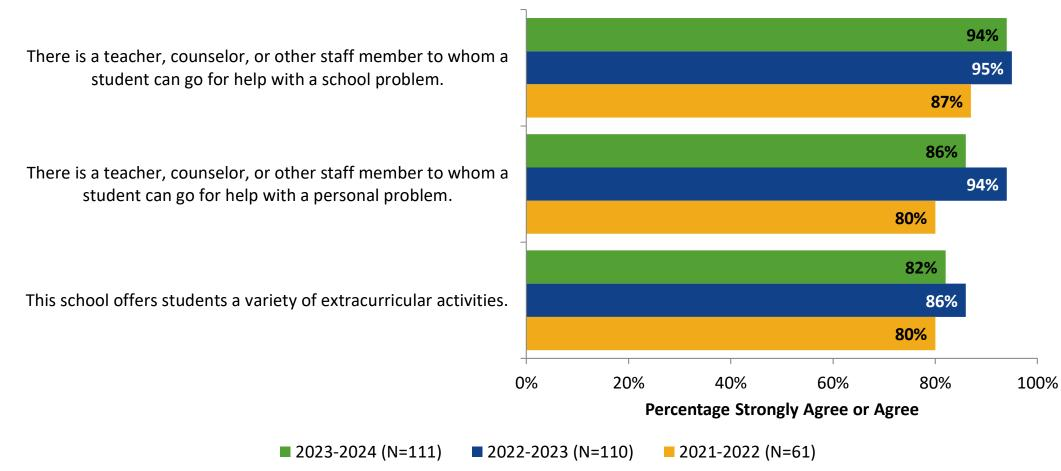
How strongly do you agree or disagree with the following statements?



K12 Insight 🜔

### **Student Support: Comparison Over Time**

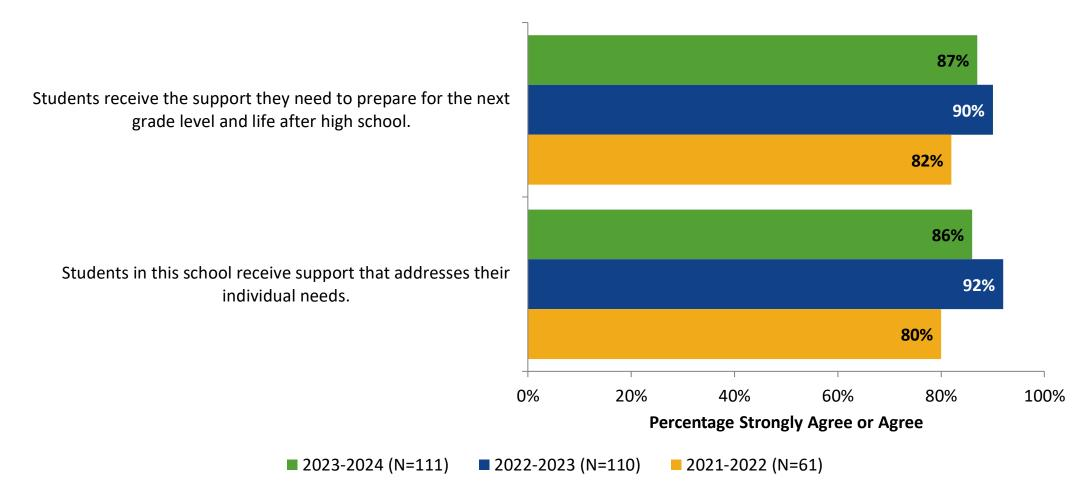
How strongly do you agree or disagree with the following statements?



Answer options: Strongly Agree, Agree, Disagree, Strongly Disagree, Don't Know

## **Student Support: Comparison Over Time (Continued)**

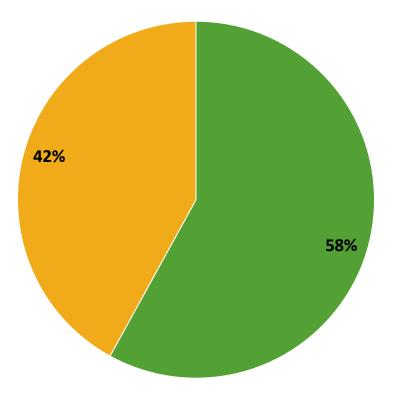
How strongly do you agree or disagree with the following statements?



Answer options: Strongly Agree, Agree, Disagree, Strongly Disagree, Don't Know

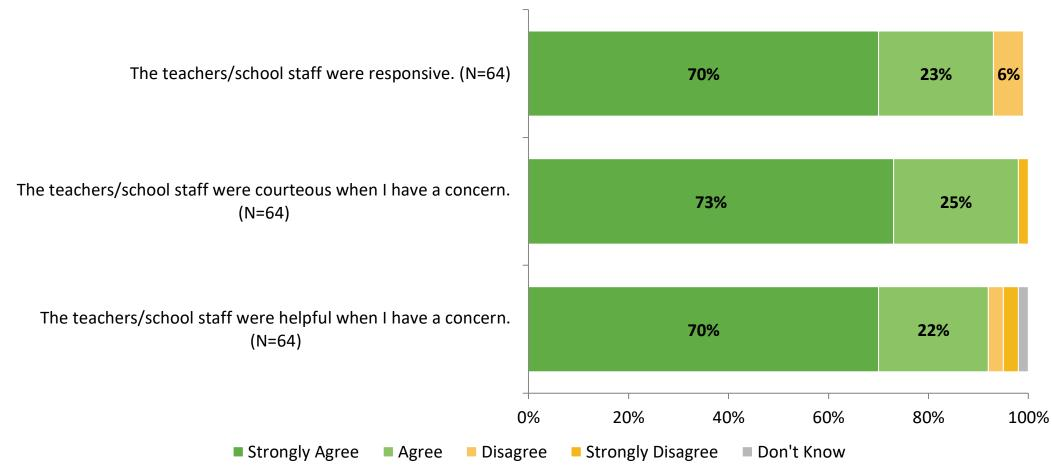
#### **Communication with Teachers and School Staff**

This past school year, have you reached out to teachers/school staff with a need or concern? (N=111)



### **Perceptions of Communication with Teachers and School Staff**

How strongly do you agree or disagree with the following statements?

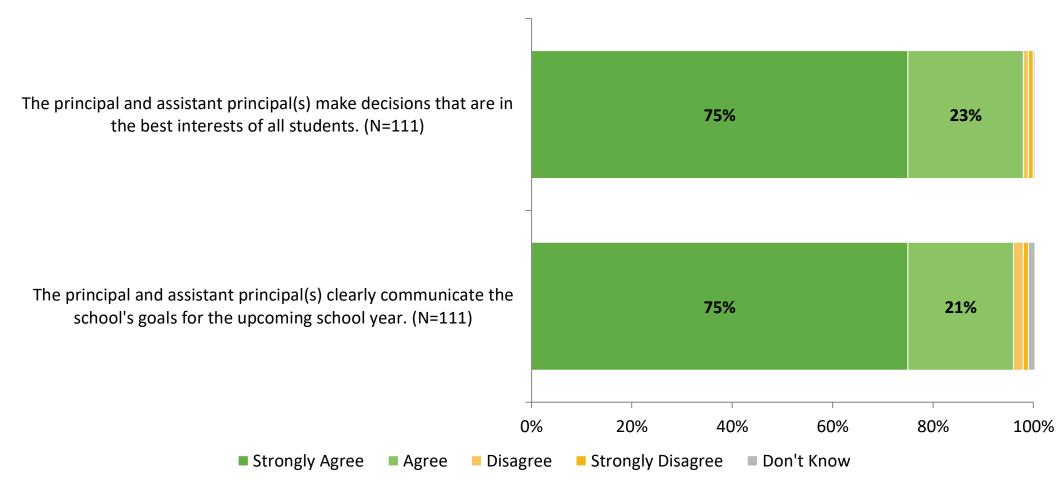


Note: Only parents who reached out to teachers or school staff within the past year answered these questions.

K12 Insight 🔾

# **School Leadership**

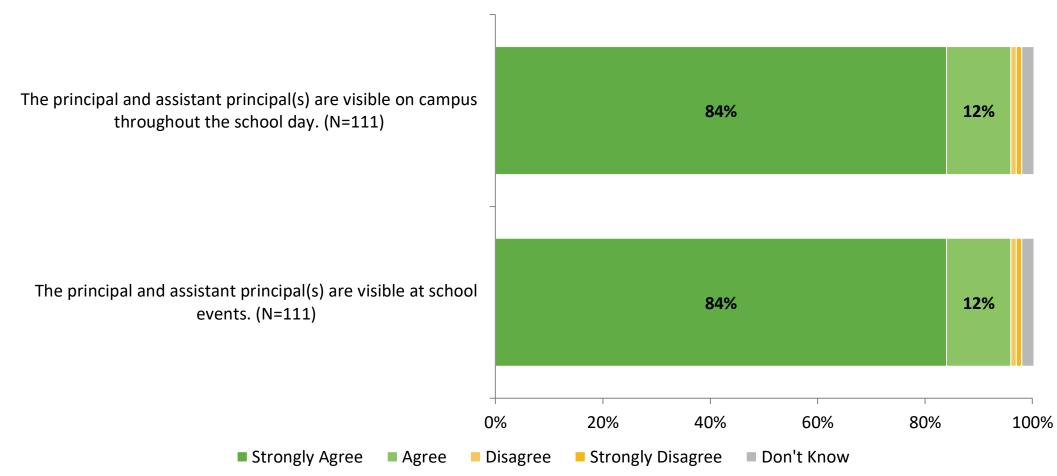
How strongly do you agree or disagree with the following statements?



K12 Insight 🔾

# **School Leadership (Continued)**

How strongly do you agree or disagree with the following statements?



K12 Insight 🔾

# **School Leadership: Comparison Over Time**

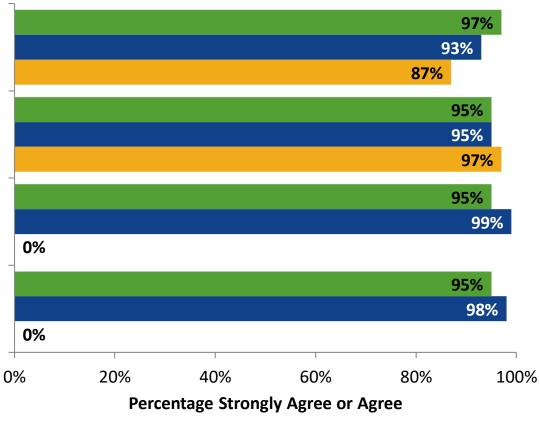
How strongly do you agree or disagree with the following statements?

The principal and assistant principal(s) make decisions that are in the best interests of all students.

The principal and assistant principal(s) clearly communicate the school's goals for the upcoming school year.

The principal and assistant principal(s) are visible on campus throughout the school day.

The principal and assistant principal(s) are visible at school events.



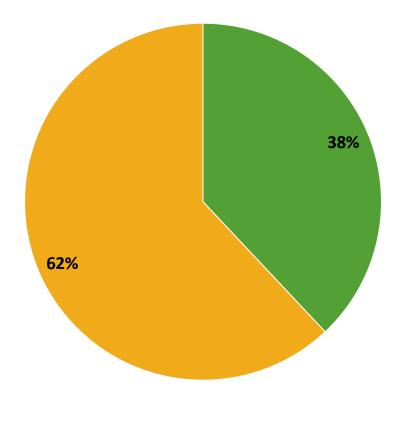
2021-2022 (N=61)

■ 2023-2024 (N=111) ■ 2022-2023 (N=110)

Answer options: Strongly Agree, Agree, Disagree, Strongly Disagree, Don't Know Note: 0% indicates a question was not asked during that survey administration.

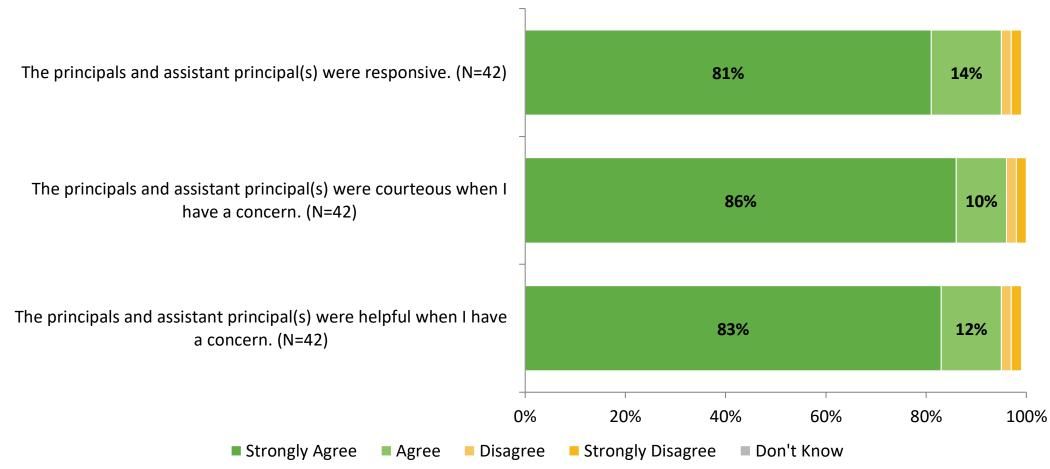
#### **Communication with School Leadership**

This past school year, have you reached out to the principal and/or assistant principal(s) with a need or concern? (N=111)



#### **Perceptions of Communication with School Leadership**

How strongly do you agree or disagree with the following statements?

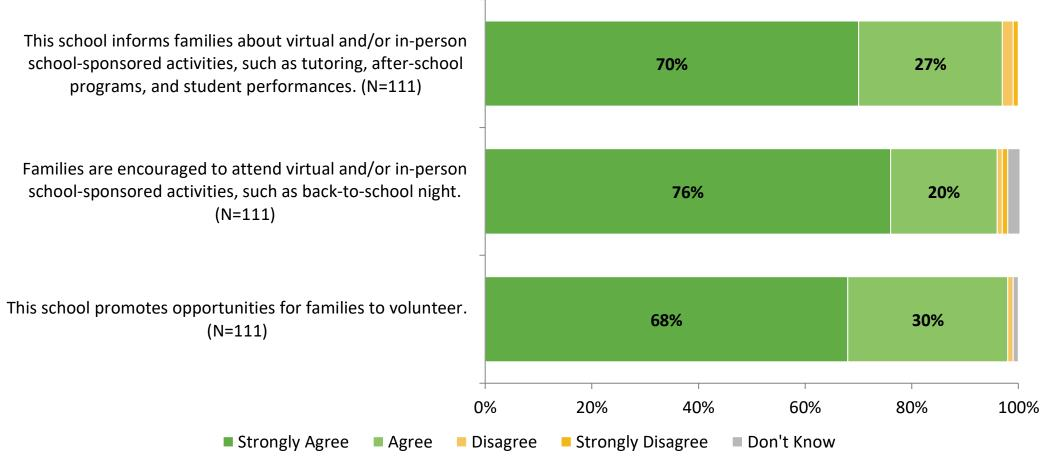


Note: Only parents who reached out to a school administrator within the past year answered these questions.

K12 Insight 🔾

# **Family Involvement**

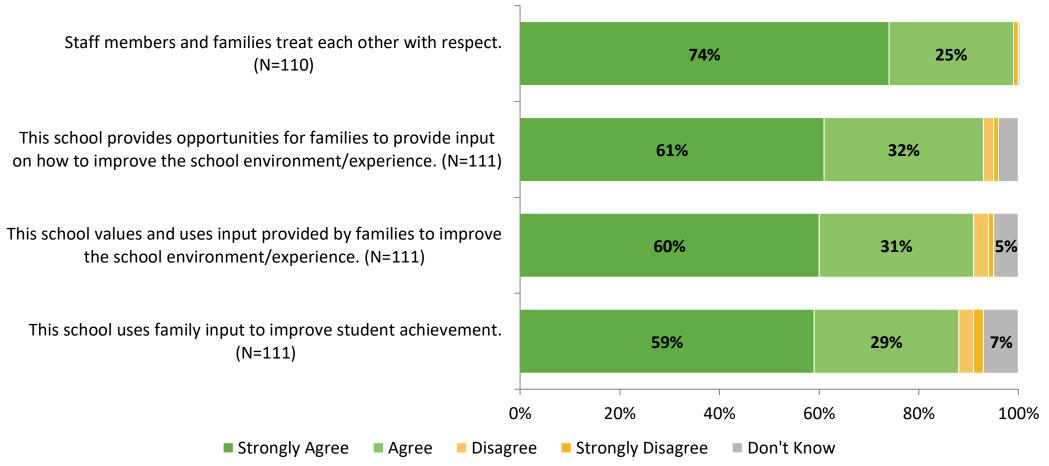
How strongly do you agree or disagree with the following statements?



K12 Insight 🔵

# **Family Involvement (Continued)**

How strongly do you agree or disagree with the following statements?



K12 Insight 🔵

#### **Family Involvement: Comparison Over Time**

How strongly do you agree or disagree with the following statements?

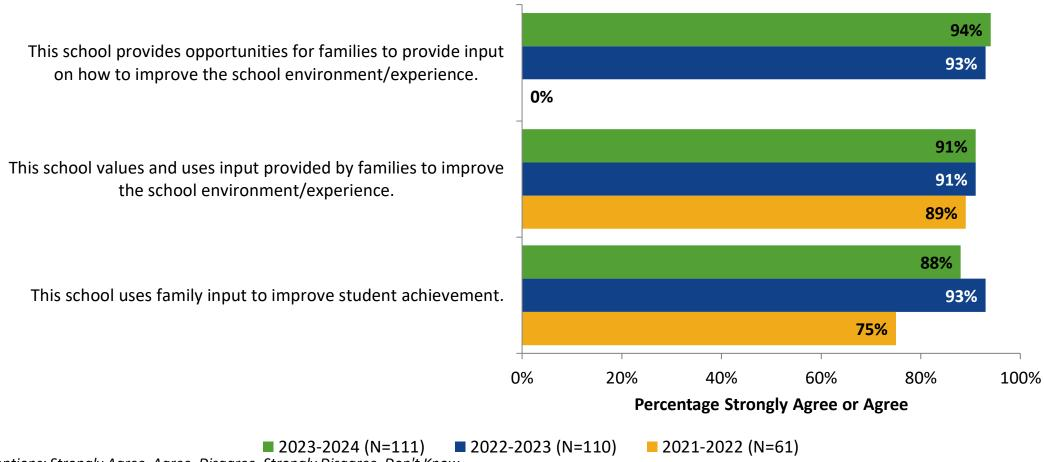
This school informs families about virtual and/or in-person 97% school-sponsored activities, such as tutoring, after-school 98% programs, and student performances. 93% 95% Families are encouraged to attend virtual and/or in-person 99% school-sponsored activities, such as back-to-school night. 95% 98% This school promotes opportunities for families to volunteer. 95% 0% 98% Staff members and families treat each other with respect. 97% 93% 0% 20% 40% 60% 80% 100% Percentage Strongly Agree or Agree

2021-2022 (N=61)

■ 2023-2024 (N=111) ■ 2022-2023 (N=110) Answer options: Strongly Agree, Agree, Disagree, Strongly Disagree, Don't Know Note: 0% indicates a question was not asked during that survey administration

# Family Involvement: Comparison Over Time (Continued)

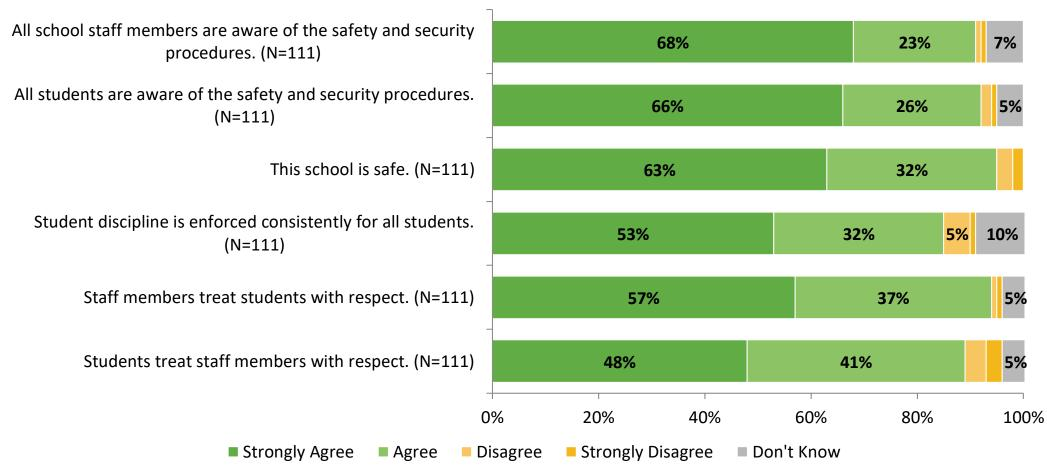
How strongly do you agree or disagree with the following statements?



Answer options: Strongly Agree, Agree, Disagree, Strongly Disagree, Don't Know Note: 0% indicates a question was not asked during that survey administration

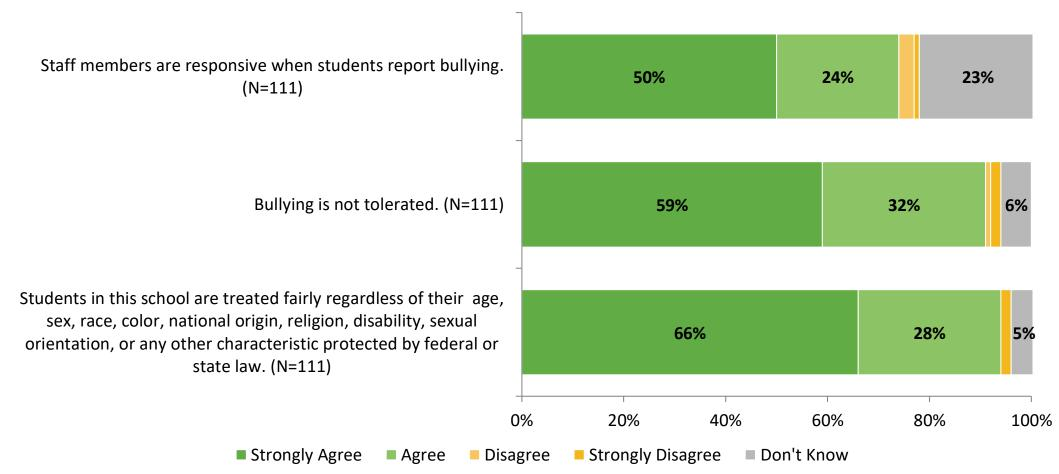
# **Safety and Behavior**

How strongly do you agree or disagree with the following statements?



# Safety and Behavior (Continued)

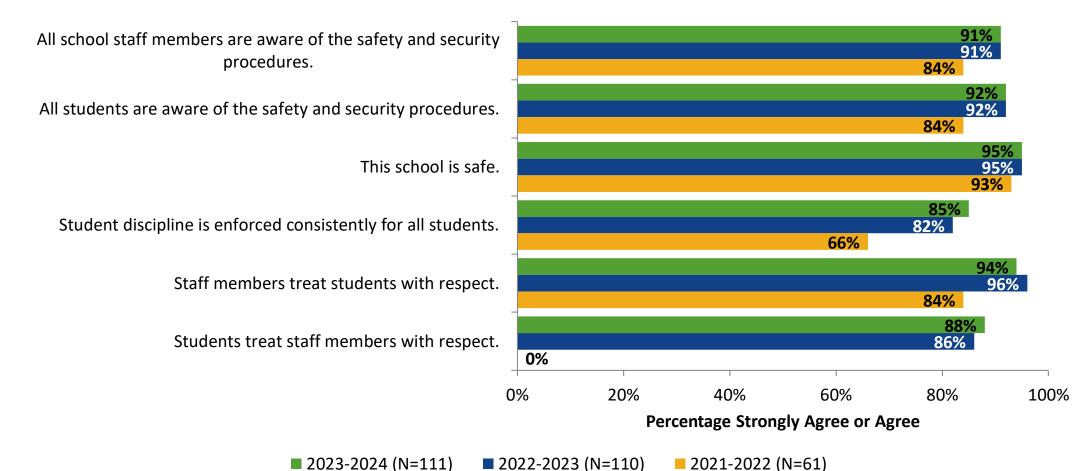
How strongly do you agree or disagree with the following statements?



K12 Insight 🔾

# Safety and Behavior: Comparison Over Time

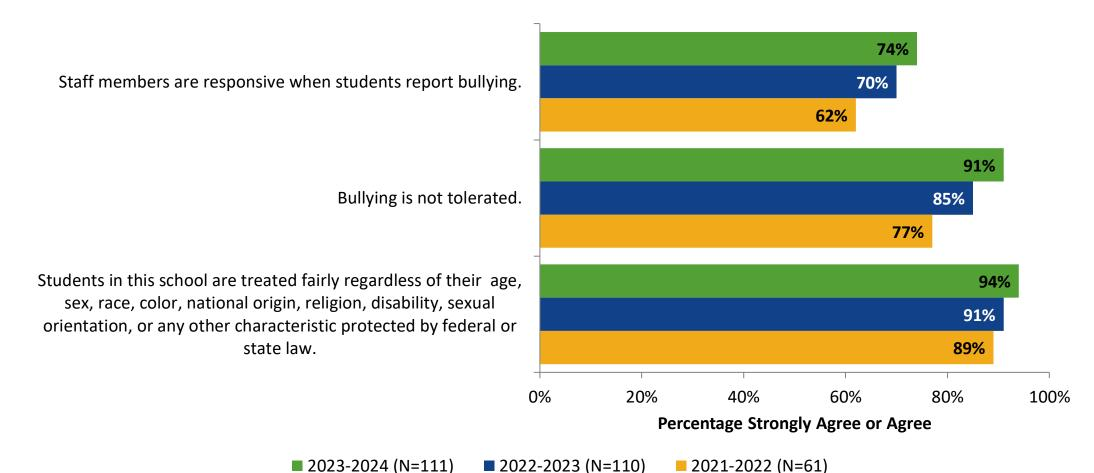
How strongly do you agree or disagree with the following statements?



Answer options: Strongly Agree, Agree, Disagree, Strongly Disagree, Don't Know Note: 0% indicates a question was not asked during that survey administration

# Safety and Behavior: Comparison Over Time (Continued)

How strongly do you agree or disagree with the following statements?



Answer options: Strongly Agree, Agree, Disagree, Strongly Disagree, Don't Know Note: 0% indicates a question was not asked during that survey administration

#### **Highest Ranking Indicators**

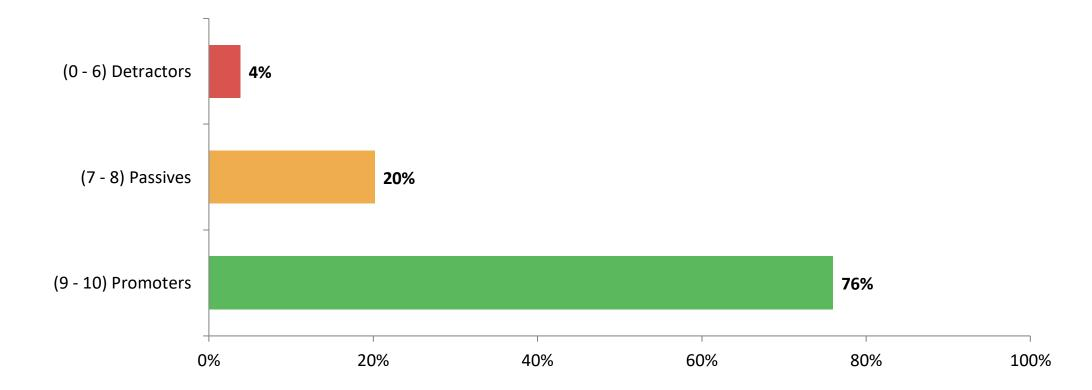
| Survey Item  | Percentage Strongly<br>Agree or Agree (%) | Dimension          |
|--|---|--------------------|
| This school promotes opportunities for families to volunteer.  | 98%                                       | Family Involvement |
| Staff members and families treat each other with respect.  | 98%                                       | Family Involvement |
| The principal and assistant principal(s) make decisions that are in the best interests of all students.  | 97%                                       | School Leadership  |
| This school informs families about virtual and/or in-person school-<br>sponsored activities, such as tutoring, after-school programs, and<br>student performances. | 97%                                       | Family Involvement |
| Teachers set high expectations for all students.   | 95%                                       | Academic Support   |

#### **Lowest Ranking Indicators**

| Survey Item   | Percentage Strongly<br>Disagree or Disagree<br>(%) | Dimension        |
|---|--|------------------|
| Teachers give helpful feedback about student work.                                | 11%  | Academic Support |
| Teachers give timely feedback about student work.                                 | 11%  | Academic Support |
| Students in this school receive support that addresses their individual needs.    | 10%  | Student Support  |
| This school offers students a variety of extracurricular activities.              | 9%   | Student Support  |
| Teachers successfully show students how lessons relate to life outside of school. | 8%   | Academic Support |

#### **School-level Net Promoter Score**

If you had a family member or friend moving to the area, how likely are you to recommend they send their child to your child's school? (N=104)

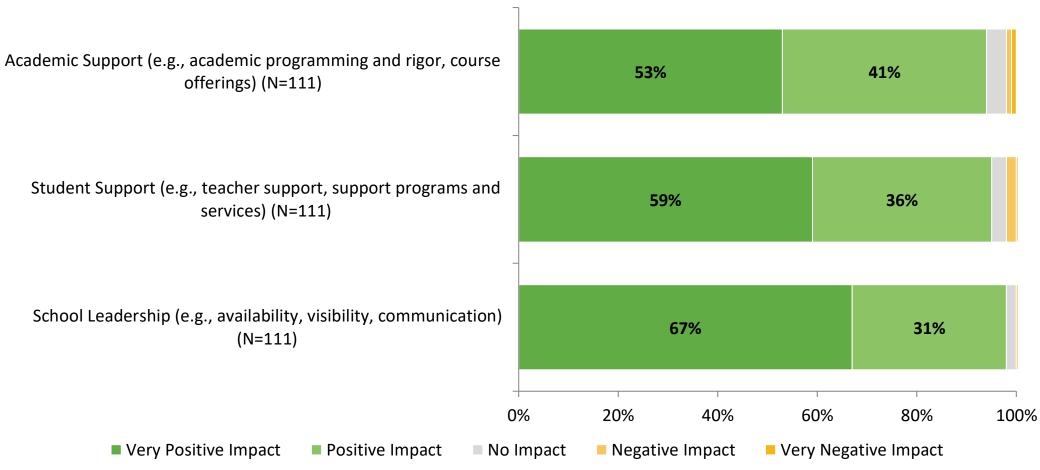


Note: The Net Promoter Score (NPS) serves as a proxy for public confidence in the district and can potentially be connected to district growth. It is calculated by subtracting the percentage of detractors from promoters which gives a value between -100 to 100. A positive score means there are more people promoting the district than detracting from it. Passives represent individuals who do not have an unequivocal opinion about their school or district. The Net Promoter Score has been rounded to a whole number.

K12 Insight 🔵

# **Factors Driving School NPS**

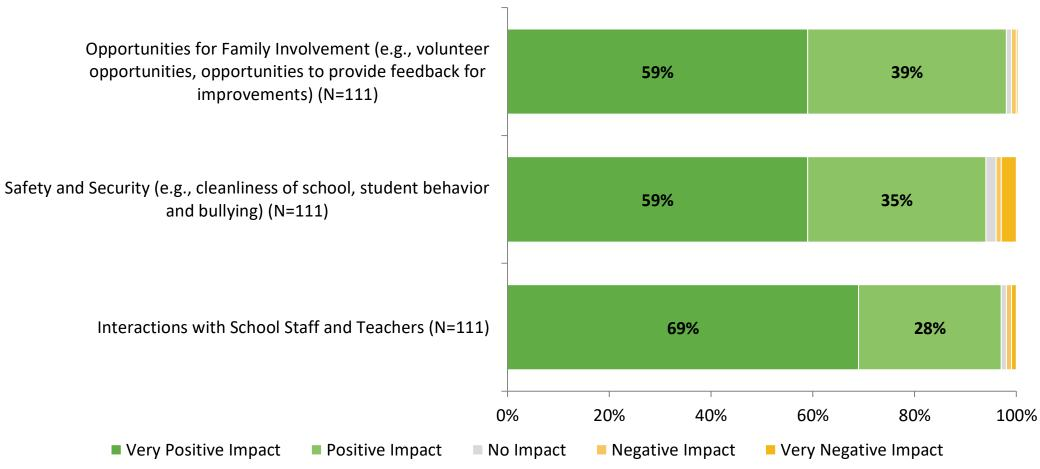
How do the following areas impact your rating of your child's school?



K12 Insight 🔵

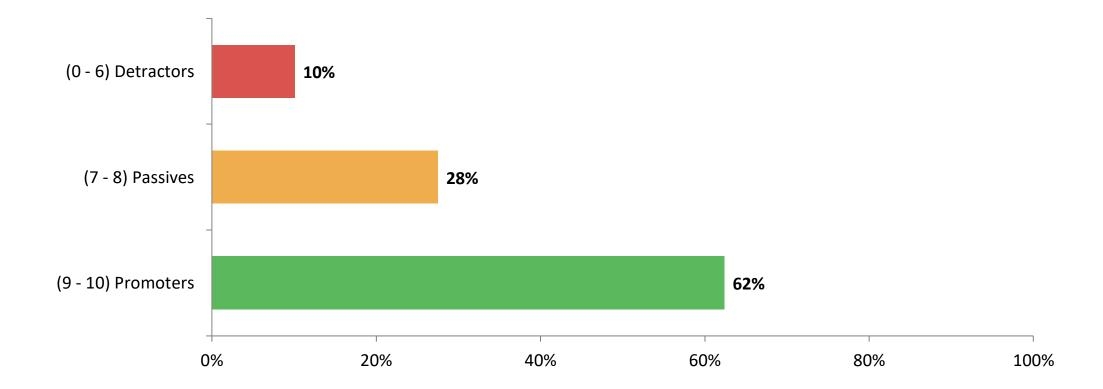
# **Factors Driving School NPS (Continued)**

How do the following areas impact your rating of your child's school?



#### **District-level Net Promoter Score**

If you had a family member or friend moving to the area, how likely are you to recommend Pinellas County Schools? (N=109)

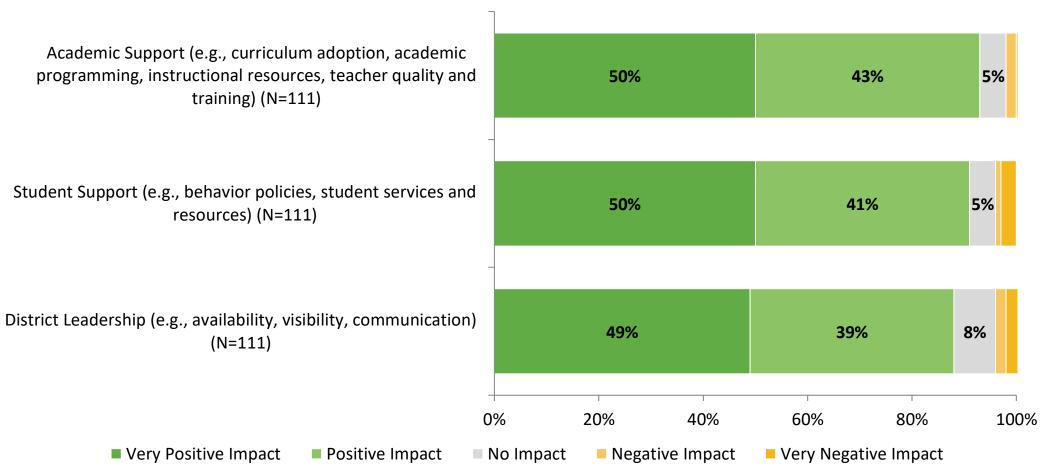


Note: The Net Promoter Score (NPS) serves as a proxy for public confidence in the district and can potentially be connected to district growth. It is calculated by subtracting the percentage of detractors from promoters which gives a value between -100 to 100. A positive score means there are more people promoting the district than detracting from it. Passives represent individuals who do not have an unequivocal opinion about their school or district. The Net Promoter Score has been rounded to a whole number.

K12 Insight 🔾

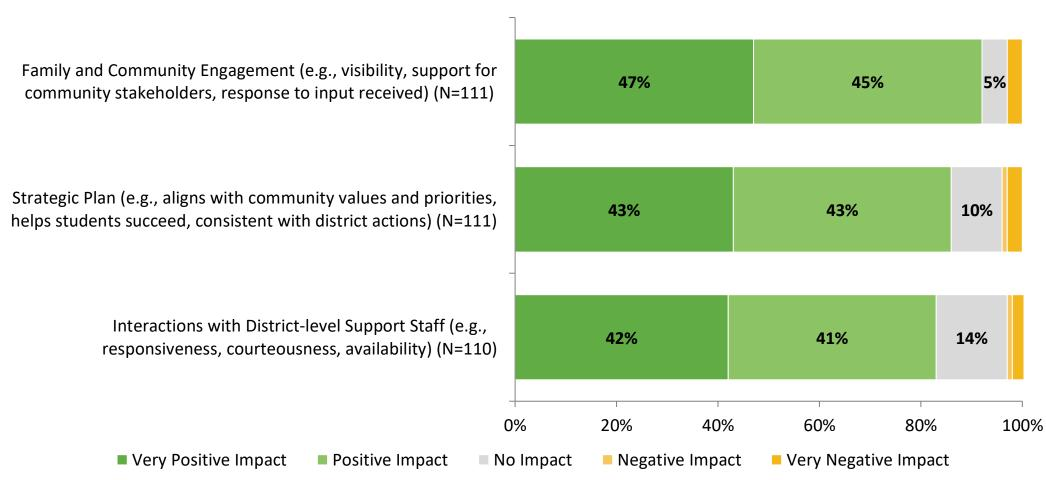
## **Factors Driving District NPS**

How do the following areas impact your rating of Pinellas County Schools?



### **Factors Driving District NPS (Continued)**

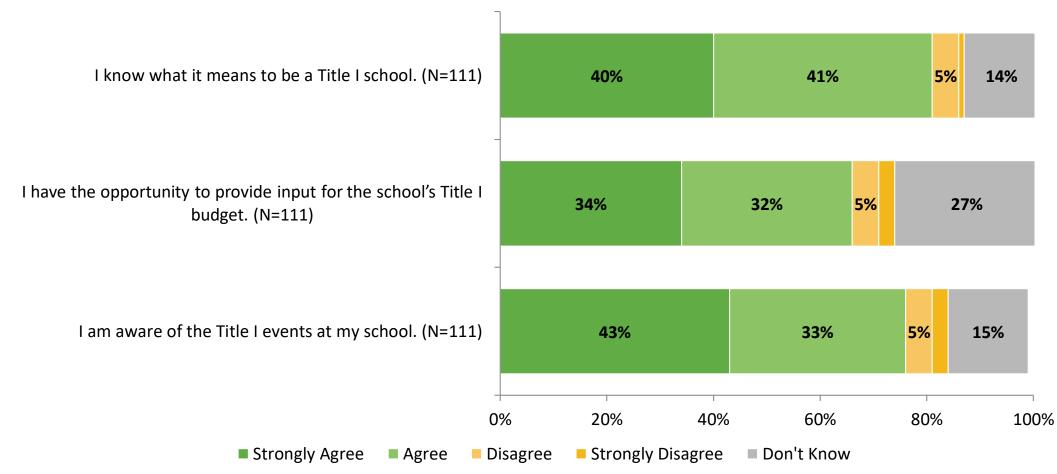
How do the following areas impact your rating of Pinellas County Schools?



K12 Insight 🔾

### **Implementation of Title I**

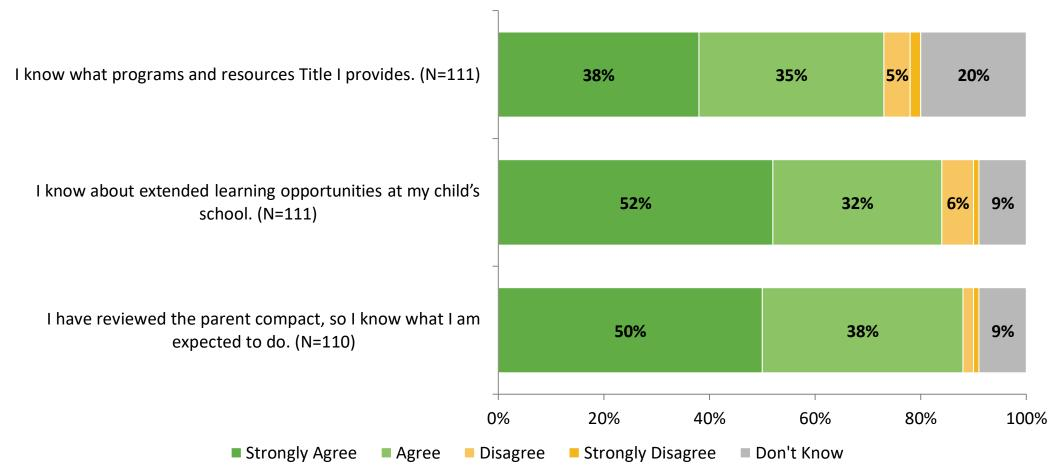
How strongly do you agree or disagree with the following statements?



*Note: Only parents of students attending Title 1 schools answered these questions.* 

# **Implementation of Title I (Continued)**

How strongly do you agree or disagree with the following statements?

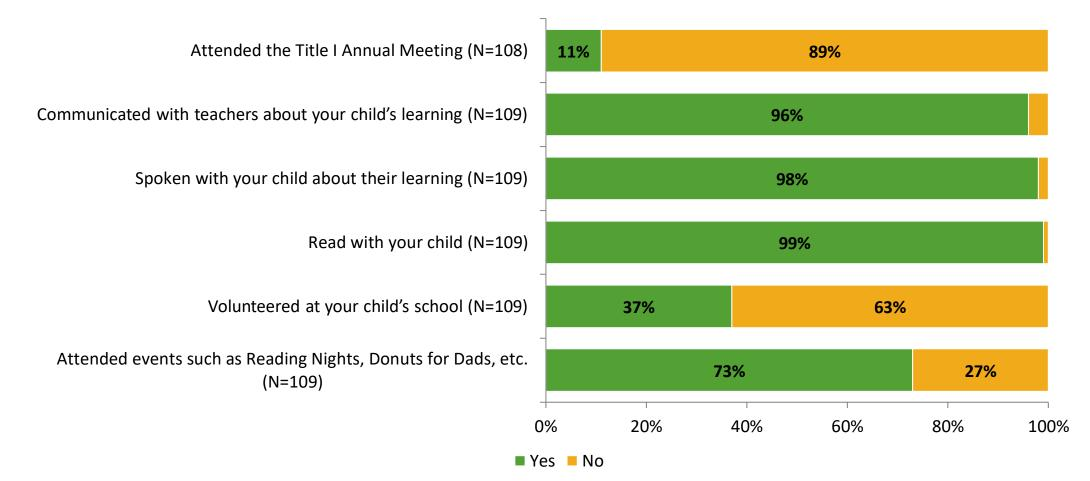


*Note: Only parents of students attending Title 1 schools answered these questions.* 

K12 Insight 🜔

#### **Involvement at Title I Schools**

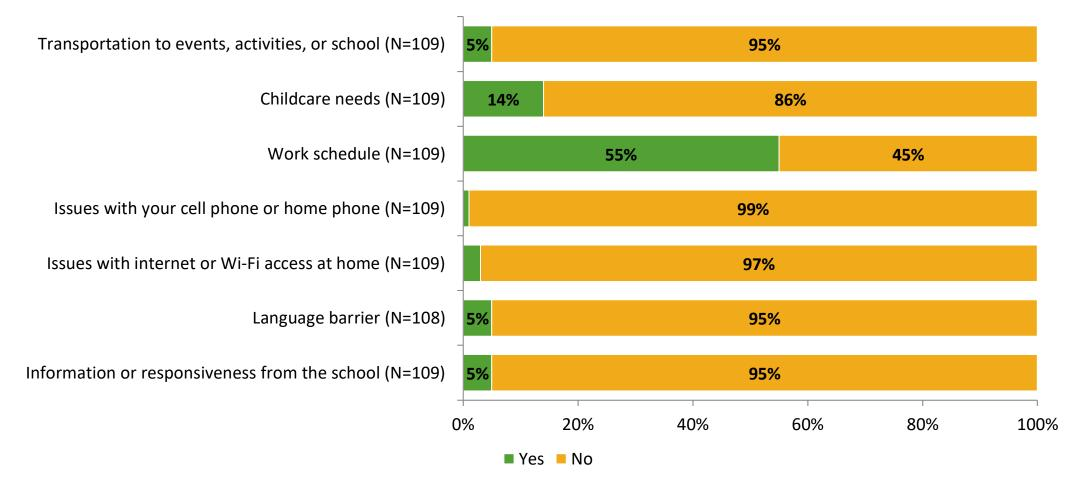
During this school year, have you...



Note: Only parents of students attending Title 1 schools answered these questions.

#### **Barriers to Involvement at Title I Schools**

Have any of the following prevented you from being more involved at your child's school?



Note: Only parents of students attending Title 1 schools answered these questions.



703.542.9601 | www.k12insight.com

